



Self-Serve Terminal Editing the Cart

Navigating to Cart

Cart Overview

Eye Icon – Viewing Ticket Details

Pencil Icon – Editing Ticket

<u>Trash Icon – Deleting Ticket</u>

<u>Checkmark Icon – Viewing Ticket Status</u>

SEE NEXT PAGES FOR MORE INFO



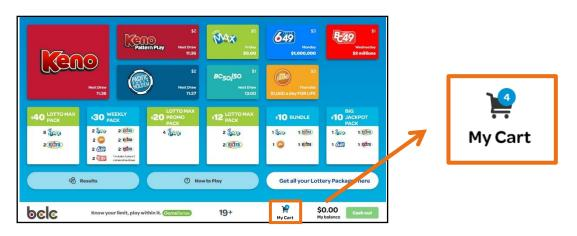


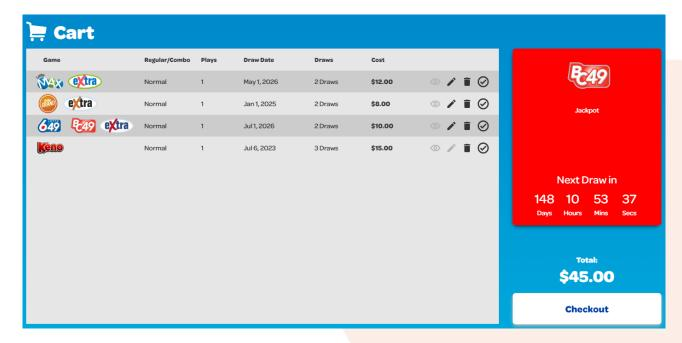
Editing the Cart

In this Information Sheet, you will learn where the Cart is located and how a Player will edit or remove an Online Ticket in the Cart before they complete the purchase.

Navigating to Cart

The Player can navigate to Cart by selecting My Cart button from any screen









Editing the Cart

Cart Overview



≔ Cart							
Game	Regular/Combo	Plays	Draw Date	Draws	Cost		
Extra	Normal	1	May 1, 2026	2 Draws	\$12.00	○ / i ⊘	E C49
extra	Normal	1	Jan 1, 2025	2 Draws	\$8.00	o / i 🕢	Jackpot
649 E49 extra	Normal	1	Jul 1, 2026	2 Draws	\$10.00	○ / Î ⊘	
Keno	Normal	1	Jul 6, 2023	3 Draws	\$15.00	∅ / Î Ø	
							Next Draw in 148 10 53 37 Days Hours Mins Secs
							Total: \$45.00
							Checkout

Breakdown of Icons

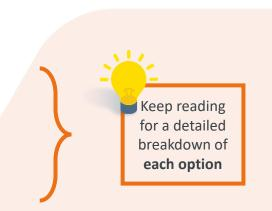


• Eye Icon: View Ticket details

• Pencil Icon: Make edits to Ticket in Cart

• Trash Icon: Delete Ticket from Cart

Checkmark Icon: Option to pay for Line Item







Editing the Cart

Eye Icon

This feature is **only available** when the Player creates a **Numbers Selection Ticket**. <u>Not available</u> for Quick Pick Tickets or Quick Pick Packages

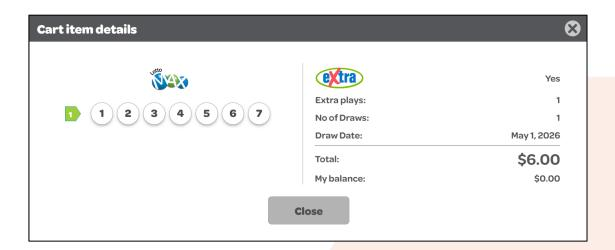
 To review details on the line item in the Cart, tap the Eye Icon



- 2. A pop-up window displays the Cart Item Details:
 - Play Numbers Selected
- Number of Extras
- Number of Draws
- First Draw Date

Price

• My Balance







Editing the Cart

Pencil Icon

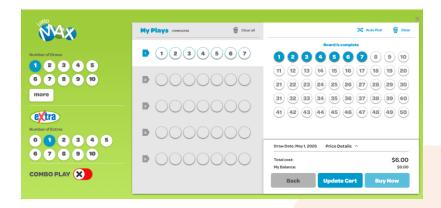
1. To edit the line item in the Cart, tap the **Pencil Icon**



- 2. There are ONLY two different scenarios to edit a Ticket,
 - The Player chooses Numbers Selection Ticket
 - The Player selected a Quick Pick Package
 - * This feature is NOT AVAILABLE for Quick Pick Tickets

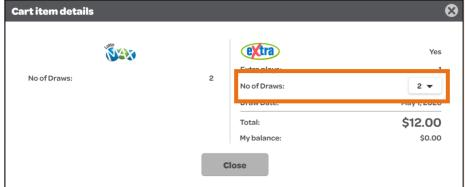
Numbers Selection Ticket

The Player will navigate to Numbers Selection screen and can update any option of the Ticket



Quick Pick Package

A pop-up window will give the Player the option to increase/decrease the Number of Draws







Editing the Cart



Trash Icon

1. To delete a Ticket from the Cart, tap the **Trash Icon**



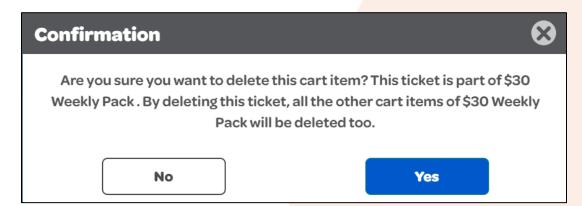
2. A pop-up window gives the Player the option to delete the Ticket from the Cart

Numbers Selection Tickets & Quick Pick Tickets



Quick Pick Packages

If a Player wants to delete a Ticket that is part of a Quick Pick Package, it will delete the entire Quick Pick Package







Editing the Cart



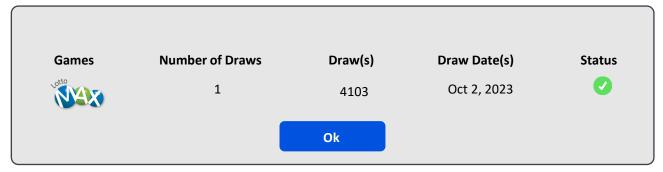
Checkmark Icon

 To purchase individual Line Item in Cart, tap the Checkmark Icon



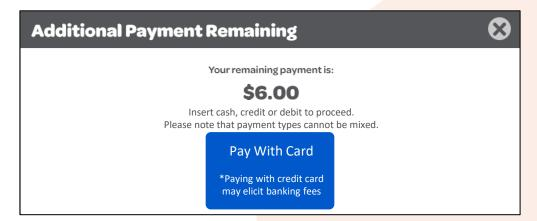
Balance on Wallet

2. If there is enough in the Player's Wallet to pay for the Ticket, it will automatically print. A pop-up window will show payment.



Empty Wallet

2. A pop-up window shows the payment required to print the Ticket, Player follows prompts to purchase Ticket



3. The **Checkmark Icon** becomes **GREEN** once the Player has completed payment and the Ticket(s) have printed from the SST.



